Securefast

Touch Bar Panic Exit Hardware - EN1125:2008

SED600 Series

Touch Bar Series

The Securefast Touch Bar Series of panic exit hardware provides a high quality option which combines sleek architectural styling with superb performance characteristics.

The main feature of the design is the tactile aluminium touch bar which is not only visually attractive but is comfortable to grip, enabling the unit to be used to close the door and is easy to cut on-site during installation.

The Series is available in single, double or triple latching point variations for single or double door combinations and can be used with or without external access device.

The Securefast Touch Bar Series is not just attractive in appearance but has undertaken 1.5 million test cycles (over 7.5 times the highest requirement of the standard) offering exceptional levels of durability and functionality.

Tested by independent test house to EN 1125:2008 Panic Exit Hardware, and CE marked for safety.

SED601

Touch Bar Panic Latch - Single Point Latching

Touch bar activated single point panic latch with the following features:

- Non handed, suitable without alteration for left or right hand
 applications
- Can be cut down on site suitable for doors up to 1240mm wide
- Additional length bar can be supplied for doors up to 1540mm wide
- Narrow stile suitable for uPVC doors and glass panelled doors
- Single latch with anti-thrust protection
- Universal keep suitable for timber or aluminium single doors or double door combinations (for steel and uPVC doors see Keep Options on page 17)
- Suitable for single doors or the active leaf of a rebated double door
- Optional hold-back available enabling the door to be put into free access (order additional SED600/HB)
- Optional Microswitch concealed in tail end of the unit to integrate with an access control system (order additional SED600/MS)
- 240 hour salt spray corrosion resistance on all finishes

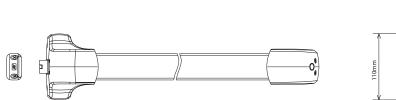


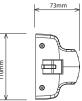
Finishes

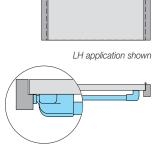
SE Powder coated silver (as standard) SC Satin Chrome (stainless steel appearance) available to order

Single Point panic latch

Product ref:	Description	EN1125 Classification Code	
SED601/M/SE	Single point latching - silver	37601422AA	
SED601/M/SC	Single point latching - satin chrome	37601422AA	







1300mm max.

